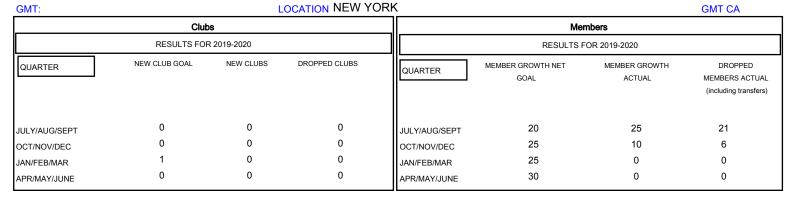
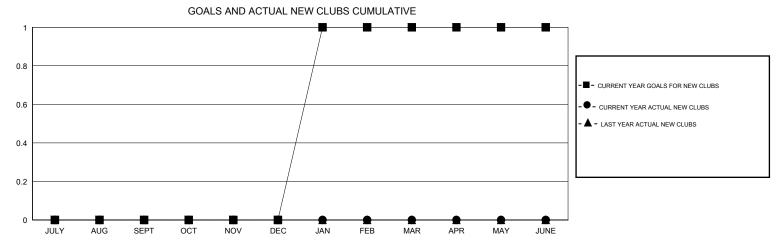
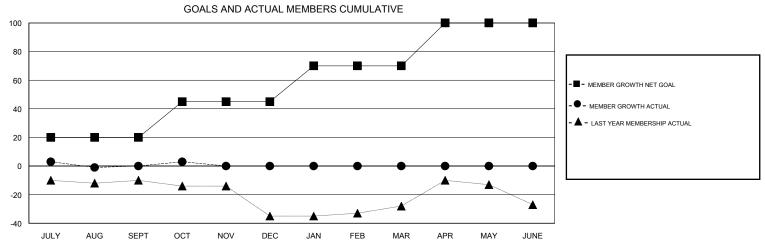
## MONTHLY MEMBERSHIP PROGRESS REPORT

## District 20 E1







DROPPED CLUBS: 0  DROPPED MEMBERS		15 CLUBS OF 39 ADDED 1 OR MORE NEW MEMBERS	GENDER DISTRIE  MALE  FEMALE	997 (75.36%) 326 (24.64%)	
DECEASED	8	CLICK HERE FOR CUMULATIVE  MEMBERSHIP DATA	TOTAL FAMILY UNIT MEMBERS		217
CLUB CANCELLED OTHER	0 19		FAMILY MEMBERS PAYING HALF DUES		109
TOTAL	27		5525		

Results as of: 10/31/2019